



Session 15 Tool Time Tuesday

Office 365 Forms: Surveys, Quizzes, and Forms





Hello!



Lesli Moore, MLS

Laurissa Gann, MSLS, AHIP

Research Medical Library

www.mdanderson.org/library/

RML-Help@mdanderson.org



EndNote Basics Online Class

July 16; 10:00am

Register here:

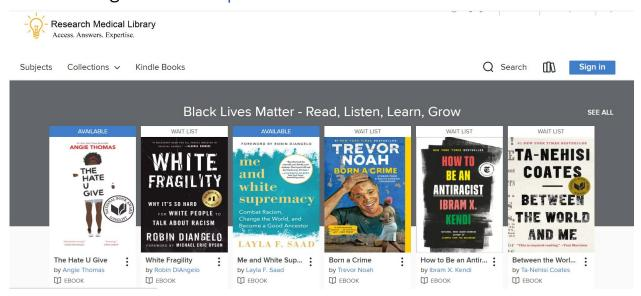
https://mdanderson.libcal.com/calendar/education/endnotex9





Black Lives Matter eBook Collection

This collection will be used as a resource for learning more about the Black Lives Matter movement, the history of racism in the United States, and actions we can take moving forward. https://mdanderson.overdrive.com/





Forms



Office 365 Forms





What are Office 365 Forms?

- O Login to Office 365 at office.com or forms.office.com
- Create quizzes, surveys, polls and view the results.
 - Forms are used to collect feedback, organize staff events, conduct surveys, get signups.
 - Quizzes are used assess student learning. A student can take a quiz and get a score instantly.



Create a Form

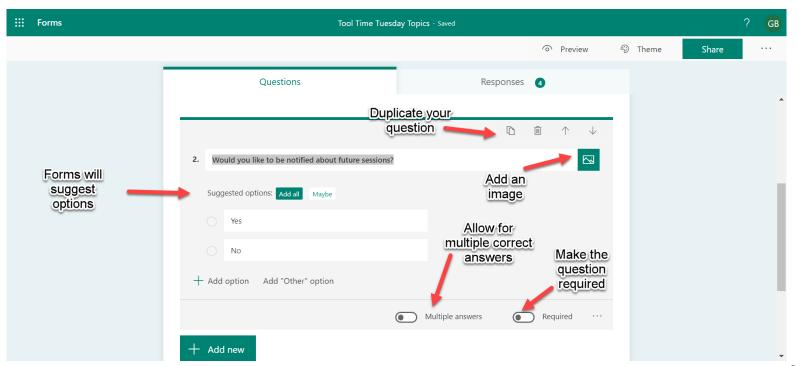
- O to forms.office.com → "New Form"
- Enter a title, description.
 - Optional: Add an image to the form header and/or change the theme of the form to make it look snazzier.
- Click "Add New" to add a question.
 - Choice multiple choice question
 - Text short answer format
 - Rating this is a star or number rating
 - Likert Likert scale
 - File Upload ask respondents to upload a file



Forms

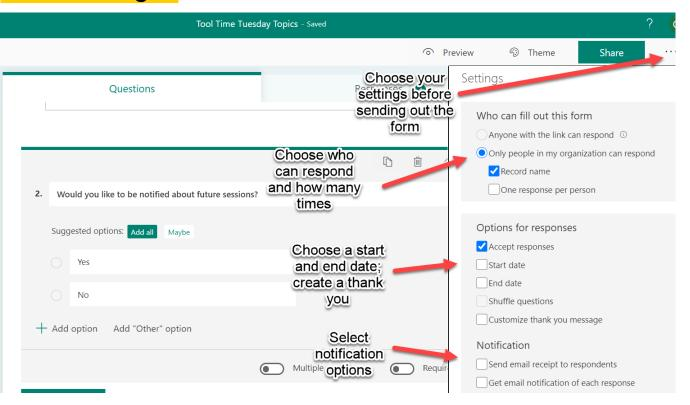


Design your form





Form settings

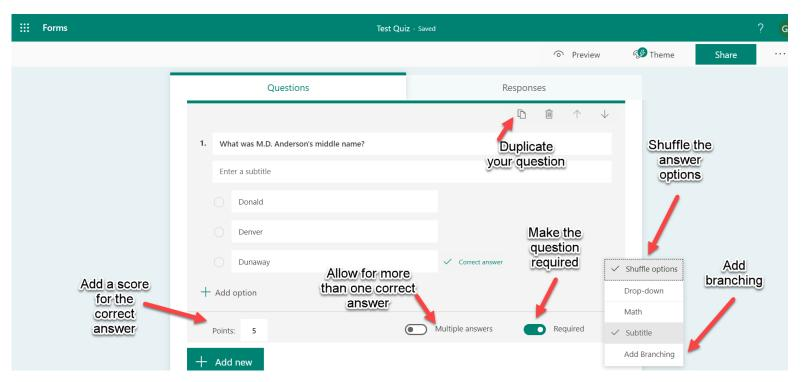


Create a Quiz

- Go to forms.office.com → "New Quiz"
- Enter a title, description.
 - Optional: Add an image to the quiz header and/or change the theme of the quiz to make it look snazzier.
- Olick "Add New" to add a question. Choose the correct answer by selecting the checkbox next to the answer.
 - Choice multiple choice question
 - Text is a text based question
 - Rating this is a star or number rating
 - Likert
 - File Upload
- You can choose to make the fields required. This requires the student to enter an answer.
- Edit your question at any point by clicking on the question again.

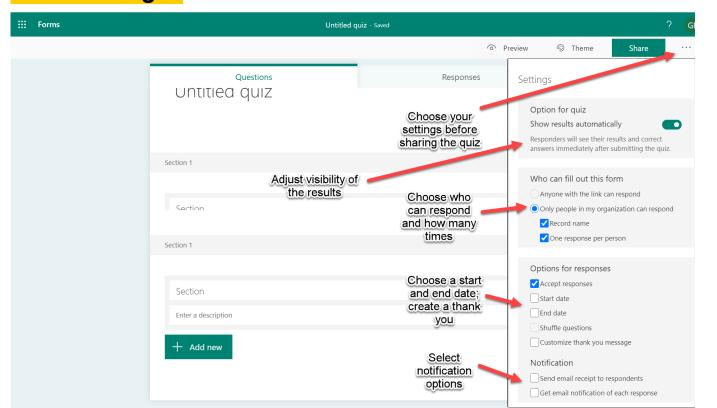


Design Your Quiz





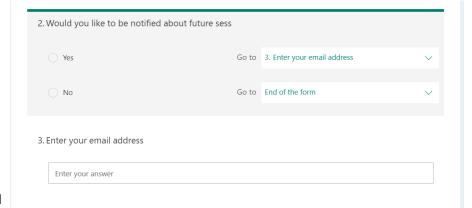
Quiz Settings





Add Branching Logic

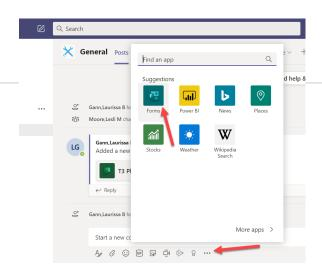
- Branching logic is available for quizzes or forms
- Create all of your questions first.
- Choose the question/s you wish to branch from
- You can only add branching moving forward through your questions. In other words, you cannot branch question #4 to go back to question #3.





Create a poll in Microsoft Teams or Outlook

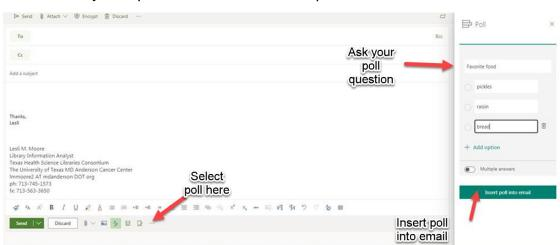
- Adding polls to Outlook emails requires a download of the Office 365 apps from Office.com.
- Teams:
 - Open your team. Go to Posts, click on the ellipsis to choose "Forms". Add your questions and options and choose next. Send when you're ready to post.
- Outlook:
 - This depends on your version of Outlook. Some of us don't have an updated version. We think this is connected to the server our Outlook is stored on.





Polls - Outlook Online

- Login at Office.com → go to Outlook → Create a New Email
- Click on the ellipsis → select Poll
- Create your poll → select "Insert poll into email"







Academic Analytics and Technology offers Qualtrics as a survey tool.

- Create account: https://aat.mdanderson.edu/institutional-research/
- O It's more robust than Office 365 forms. The analysis tools are much more advanced.
- Olasses are available on designing surveys through Study @ MD Anderson
- "Morning Coffee with Qualtrics" Monday/Wednesday sessions through WebEx



- Kahoot Game based quizzing tool. Great for trivia questions.
- <u>EdPuzzle</u> Watch a video (like a TED Talk) and follow-up with a quiz.
 Tracks student accountability and comprehension.
- Poll Everywhere Interactive quizzing tool; shows live poll results; embeds in PowerPoint





Thanks!

Any questions?

Ask the Research Medical Library

- RML-Help@mdanderson.org
- www.mdanderson.org/library/
- Register for future Tool Time Tuesdays:
 https://mdanderson.libcal.com/event/6632
 717